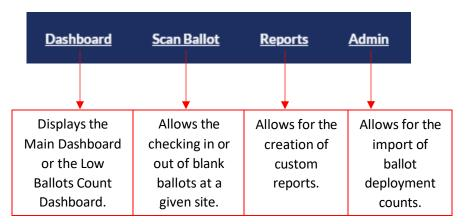
SUPPORTING ELECTRONIC DOCUMENTS – BALLOT TRACKING APPLICATION

<u>Application Main Interface</u> – The following images reflect ballot data from the 2022 Statewide Primary and Election.

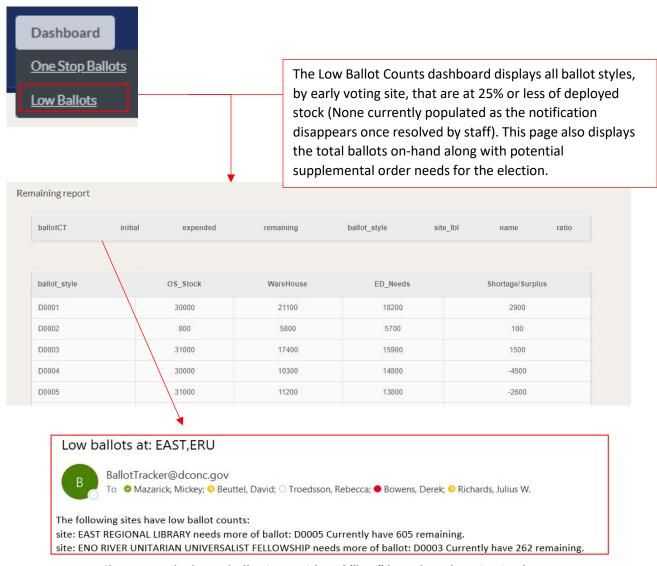


SUPPORTING ELECTRONIC DOCUMENTS – BALLOT TRACKING APPLICATION

<u>Application Main Interface</u> – The following images reflect ballot data from the 2022 Statewide Primary and Election.



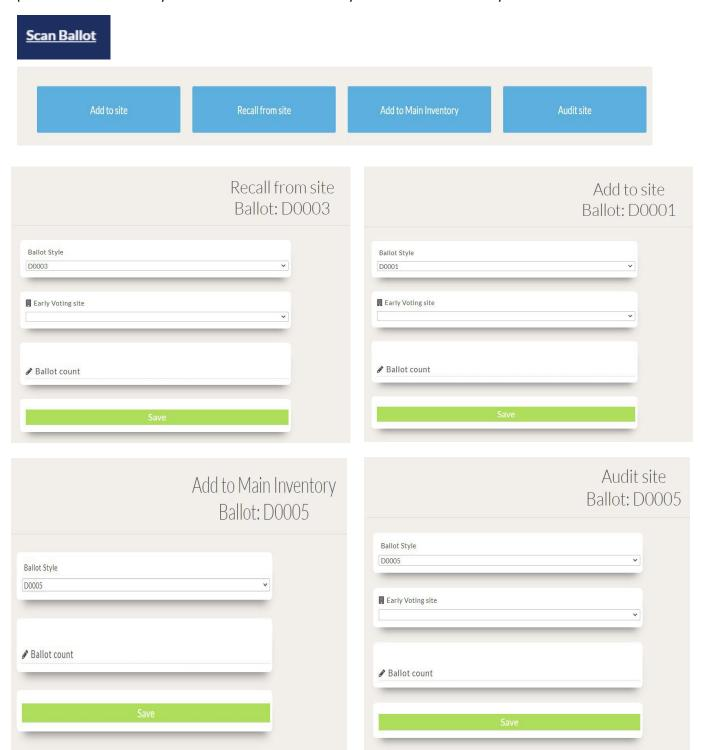
<u>Dashboard Button</u> – This button displays the main dashboard (See the previous page) and the Low Ballot Counts page.



Email generated when a ballot is considered "low" based on the criteria above.

SUPPORTING ELECTRONIC DOCUMENTS - BALLOT TRACKING APPLICATION

<u>Scan Ballot Button</u> – This button displays the ballot check-in/check-out dashboard. This dashboard also permits staff to manually audit site stock and override system values as necessary.



SUPPORTING ELECTRONIC DOCUMENTS - BALLOT TRACKING APPLICATION

<u>Admin Button</u> – This button displays the options for importing total ballots ordered for an election as well as the amounts to be deployed to early voting sites and Election Day polling places.





Sample Import Spreadsheet

Site	Election Date	D0001	D0002	D0003	D0004
MAIN	5/17/2022	5000	100	5000	5000
SOUTH	5/17/2022	5000	100	5000	5000
NORTH	5/17/2022	5000	100	5000	5000
EAST	5/17/2022	3000	100	3000	3000
DTMC	5/17/2022	3000	100	3000	3000
NCCU	5/17/2022	3000	100	3000	3000
ENO RIVER	5/17/2022	3000	100	3000	3000
RIVER CHURCH	5/17/2022	3000	100	3000	3000